



Tyco Electronics Mid-Range Military/Aerospace Relays

25 AMPERES, 3PDT



- ALL WELDED CONSTRUCTION
- BALANCED FORCE
- PERMANENT MAGNET DRIVE
- CONTACTS: SILVER CADMIUM
 OXIDE WITH GOLD PLATING
- COILS FOR DC, 50 TO 400Hz AND 400Hz AC
- WEIGHT 2.89 OUNCES MAX. (82 GRAMS)



The Series FCA-325 relay is a polarized single-side stable design, where the flux from a permanent magnet provides the armature holding force in the deactivated state, and its flux path is switched and combined with the coil flux in the operated state. This results in appreciably increased contact pressure in both states over that of a spring return nonpolar design. We also manufacture other versions of this relay:

FCA-125: 25 AMP SPDT RELAY

FCAC-325: 25 AMP 3PST RELAY WITH 2 AMP SPDT AUXILIARY CONTACTS

CONTACT RATING-AMPERES

Ratings Are Continuous Duty

TYPE OF LOAD	LIFE (MIN.) CYCLES X 10 ³	28 VDC	115VAC 400HZ		115/200VAC 60Hz-3Ø *
Resistive Inductive Inductive Motor Lamp	50 10 20 50 50	25 12 - 10 5	25 - 15 10 5	25 - 15 10 5	2.5 2.5 - 2.0 1.0
	* 60 Hz LOADS RATED FOR 10,000 OPERATIONS				

OVERLOAD CURRENT 50 AMPS DC, 80 AMPS 400HZ RUPTURE CURRENT 60 AMPS DC, 100 AMPS 400HZ CONTACT MAKE BOUNCE 1 MILLISECOND AT NOMINAL VOLTAGE MAX. CONTACT DROP AT 25 AMPS: INITIAL 0.150 VOLTS. END OF LIFE 0.175 VOLTS







Tyco Electronics Mid-Range Military/Aerospace Relays 25 AMPERES, 3PDT

COIL DATA

				OVER TEMPERATURE RANGE		
COIL CODE	NOMINAL VOLTAGES	FREQ. HZ	DC RES. AC AMPS (B)	PICKUP OR BELOW VOLTS	DROPOUT OR ABOVE VOLTS	MUST HOLD VOLTAGE (C)
1	6	DC	18 Ω	4.5	0.3	2.5
2	12	DC	70 Ω	9.0	0.75	4.5
3	28	DC	290 Ω	18.0	1.5	7.0
4 (A)	28	DC	290 Ω	18.0	1.5	7.0
5	48	DC	865 Ω	32.0	2.5	14.0
6	28	400HZ	225 mA	22.0	1.25	10.0
7	28	50/400Hz	120 mA	22.0	1.25	10.0
8	115	400 Hz	40 mA	90.0	5.0	40.0
9	115	50/400Hz	30 mA	95.0	5.0	40.0

- A. CODE 4 COILS HAVE BACK EMF SUPPRESSION TO 42 VOLTS MAX.
- B. DC COIL RESISTANCE \pm 10% AT 25°C; AC COIL MAX. CURRENT AT NOMINAL VOLTAGE.
- C. RELAY WILL STAY IN PICKED-UP STATE DOWN TO MUST HOLD VOLTAGES SHOWN.
- D. MAX. OVER-VOLTAGE: 6 & 12 VDC COILS 120% OF NOMINAL; ALL OTHERS 110% OF NOMINAL.
- E. COILS AVAILABLE FOR OTHER VOLTAGES AND FOR AC 50/60HZ.

NOTE: Only DC Coil Models are QPL Approved.

GENERAL SPECIFICATIONS

TEMPERATURE RATING:		-70°C TO + 125°C
ALTITUDE:		300,000 FEET
SHOCK:*	Z, Y, & V ENCLOSURES	200 g FOR 6 mS
	W, X & M ENCLOSURES	100 g FOR 6 mS
VIBRATION, SINUSOIDAL:*	Z, Y, & V ENCLOSURES	30 g 33-3000Hz
	W, X & M ENCLOSURES	20 g 33-3000Hz
VIBRATION, RANDOM: *	Z, Y, & V ENCLOSURES	0.4 g²/Hz 50-2000Hz
	W, X & M ENCLOSURES	0.2 g ² /Hz 50-2000Hz
DIELECTRIC STRENGTH	ALL CIRCUITS TO GROUND AND	
AT SEA LEVEL:	CIRCUIT TO CIRCUIT.	1250 V rms
	COIL TO GROUND	1000 V rms
DIELECTRIC STRENGTH		
AT 80,000 FEET:		350 V rms
INSULATION RESISTANCE:	INITIAL (500 VDC)	100 M Ω MINIMUM
	AFTER LIFE OR ENVIRONMENTAL TESTS	50 M Ω MINIMUM
OPERATE TIME AT NOMINAL VOLTAGE:	DC RELAYS	15 ms OR LESS
	AC RELAYS	20 ms OR LESS
RELEASE TIME AT NOMINAL VOLTAGE:	DC RELAYS	15 ms OR LESS
	AC RELAYS	50 ms OR LESS

^{*} Max. contact opening under vibration or shock 10 microseconds



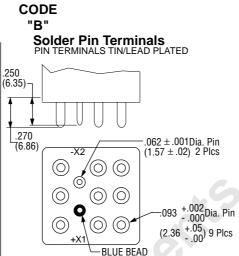




Tyco Electronics Mid-Range Military/Aerospace Relays 25 AMPERES, 3PDT

Below are shown the standard terminal types and the enclosures available. Specify the assembly as indicated under How To Order. Dimensions are shown in inches ± .010 and (Millimeters ± .25).

TERMINALS CODE "A" Socket Pins - All DC Coils PIN TERMINALS ARE GOLD PLATED -.050 ± .005 (1.27 ± (.12) Silicone (6.35)Rubber Gasket .270 .062 ± .001 Dia. Pin (6.86) $(1.57 \pm .02)$ 2 Plcs (0)0 -.093 +.002 Dia. Pin (2.36 ^{+.05}_{-.00}) 9 Plcs -BLUE BEAD



ENCLOSURES

All Enclosures have cupro-Nickel

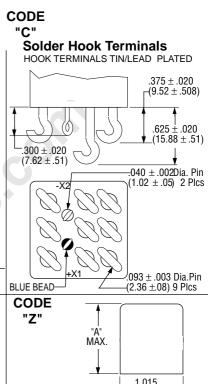
assembly to terminal headers.

cans bright acid tin/lead plated after

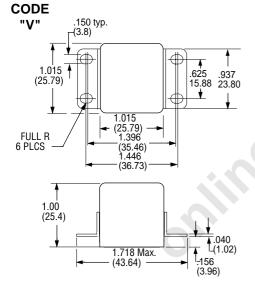
Dimensions: Inches \pm .010 (mm \pm .25)

For socket pin terminals: specify

"Y" enclosures with DC coils and



(25.79)



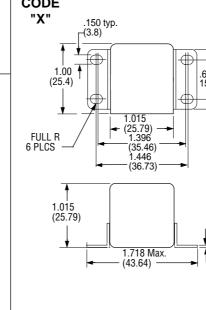
CODE

"Y"

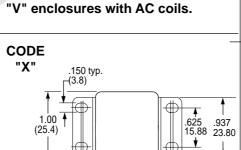
1.015

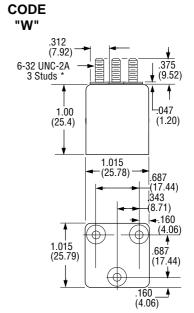
.150 typ.

(3.8)



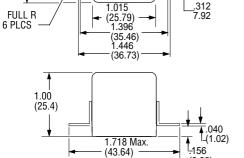
18





1.015 (25.79)

*Metric threads available. To specify use Min place of W



.937 15.88 23.80

*



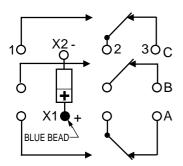




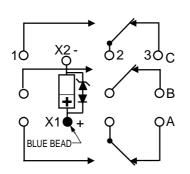
Tyco Electronics Mid-Range Military/Aerospace Relays 25 AMPERES, 3PDT

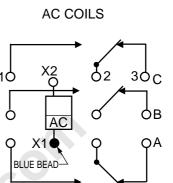
TERMINAL WIRING

DC COILS



DC COILS WITH TRANSIENT SUPPRESSION



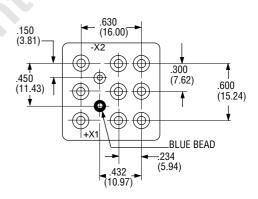


NOTE: Polarity must be observed with DC coil supply. Relay is polarized with a permanent magnet and will not operate or be damaged by reverse polarity.

Diodes used in transient suppression and in AC rectifier circuits have peak inverse voltage rating of 600 VDC minimum. Zener diodes have a minimum rating of 1 watt.

Terminal designations are for reference only and do not appear on the header.

TERMINAL LAYOUT



HOW TO ORDER

(EXAMPLE)	FCA-325-A Y 4
RELAY TYPE	
TERMINALS (Socket Pins, DC Coil)	
ENCLOSURE (With Flanges)	
COIL (28 VDC With Transient Suppression).	

NOTE: Only DC coil models are QPL Approved