Amphenol® 97 Series Standard Cylindrical Connector

12-022-15



Amphenol

Amphenol® 97 Series Connectors provide the interconnection solution for low cost, general duty applications

Amphenol offers the 97 Series Connector Family - A general duty standard cylindrical connector, MIL-5015 style.

The 97 Series is a widely used connector series for the automotive, robotics, machine tool and welding industries, as well as numerous other commercial applications from heavy equipment to ECG monitoring cables.

Shell components are fabricated from high grade aluminum alloy to provide strength and environmental protection. This family of connectors offers a wide variety of shell styles, contact patterns and accessory options.

The Amphenol® 97 Series design features and benefits:

- Low cost, general duty non-environmental
- Environmental capability with the 417 suffix plus 9767 cable clamp (see page 34)
- Solder or crimp termination
- UL Recognized, CSA Recognized
- Wide selection of shell styles and insert patterns
- Wide selection of connector finishes cadmium or non-cadmium (environmentally friendly zinc alloy)
- · Threaded coupling, hard dielectric inserts
- Solid or split shell construction
- Accessories for both individual wire seal and jacketed cable

RoHS COMPLIANT PRODUCT AVAILABLE – Consult
Amphenol Industrial Operations.





Amphenol® 97 Series Connectors with solder contacts



DESIGN CHARACTERISTICS

- Medium to heavy weight cylindrical
- Durable, field-proven design
- Single key/keyway polarization
- · Threaded coupling, hard dielectric inserts
- Non-rotating contacts
- Operating temperatures from –55°C to +125°C
- Cost effective
- Intermateable and intermountable with existing 97 Series and MIL-5015 connectors
- Underwriters Laboratories approved recognition File E115497
- Canadian Standards Association Certification File LR69183

CUSTOMER OPTIONS

- · Solid or split shell construction
- Six shell styles
- 128 contact arrangements, from 1 to 52 circuits
- · Alternate insert positioning
- High temperature and potting constructions
- Special plating finishes including black and green zinc alloy
- Optional gold plating on MS contacts
- · Thermocouple arrangements available

Connector components are fabricated from high grade aluminum alloy, with a conductive cadmium plate finish and an olive drab chromate after-treatment. Some cable clamps are a zinc alloy with an olive drab/green chromate finish. See how to order page 19 for other finish variations.

Contacts are silver plated with pre-tinned solder cups. Optional gold over silver plating is also available. Inserts for solder style contacts are diallyl-phthalate.

Users should be aware that classes "A" and "B" of MIL-5015 have been cancelled, and these products are no longer qualified.

97 series solder type

insert availability

Insert Number	Total		anical cing	Service		Contact Size			
	Contacts	Inches	mm	Rating	0	4	8	12	16
8S-1+	1	1/16	1.57	INST.					1
10SL-3	3	1/16	1.57	Α					3
10SL-4	2	1/16	1.57	Α					2
12SL-844+*	4	1/16	1.57	Α					4
12S-3	2	1/16	1.57	Α					2
12-5+	1	1/8	3.18	D				1	
12S-6 + *	2	1/16	1.57						2 Thermo- couple
14S-1†	3	1/16	1.57	Α					3
14S-2	4			INST.					4
14S-4+†	1	1/8	3.18	D					1
14S-5	5			INST					5
14S-6	6			INST.					6
14S-7	3	1/16	1.57	Α					3
14S-9†	2	1/16	1.57	Α					2
16S-1	7	1/16	1.57	Α					7
16S-4+	2	1/8	3.18	D					2
16S-5	3	1/16	1.57	Α					3
16S-6+†	3	1/16	1.57	Α					3
16-7	3	1/16	1.57	Α			1		2
16S-8	5	1/16	1.57	Α					5
16-9	4	1/16	1.57	Α				2	2
16-10	3	1/16	1.57	Α				3	
16-11+†	2	1/16	1.57	Α				2	
16-12	1	1/16	1.57	Α		1			
16-13	2	1/16	1.57	А				2 Thermo- couple	
18-1	10	1/16	1.57	A INST.					4 6
18-3†	2	1/8	3.18	D				2	
18-4	4	1/8	3.18	D					4
18-5+	3	1/8	3.18	D				2	1
18-8	8	1/16	1.57	Α				1	7
18-9+	7			INST.				2	5
18-10†	4	1/16	1.57	Α				4	
18-11	5	1/16	1.57	Α				5	
18-12†	6	1.16	1.57	Α					6
18-13	4	1/16	1.57	Α			1	3	
18-16	1	5/16	7.92	С				1	
18-19†	10	1/16	1.57	Α					10
18-20	5	1/16	1.57	Α					5
18-22†	3	1/8	3.18	D					3
18-29+†	5	1/16	1.57	Α					5
18-420*	1							1 Hi-Volt- age**	
20-3†	3	1/8	3.18	D				3	

Insert Number	Total		anical cing	Service	Contact Size				
	Contacts	Inches	mm	Rating -		4	8	12	16
20-4	4	1/8	3.18	D				4	
20-6†	3	1/8	3.18	D					3
20-7	8	1/8	3.18	D					4
20-7	0	1/16	1.57	Α					4
20-8	6			INST.			2		4
20-11†	13			INST.					13
20-14	5	1/16	1.57	Α			2	3	
20-15	7	1/16	1.57	Α				7	
20-16	9	1/16	1.57	Α				2	7
20-17	6	1/16	1.57	Α				5	1
20-18	9	1/16	1.57	Α				3	6
20-19†	3	1/16	1.57	Α			3		
20-21	9	1/16	1.57	Α				1	8
20-23	2	1/16	1.57	Α			2		
20-24	4	1/16	1.57	Α			2		2
20-27	14	1/16	1.57	Α					14
20-29	17	1/16	1.57	Α					17
20-33	11	1/16	1.57	Α					11
22-1†	2	1/8	3.18	D			2		
22-2	3	1/8	3.18	D			3		
22-4†	4	1/16	1.57	Α			2	2	
22-5	6	1/8	3.18	D				2	4
22-8†	2	3/16	4.75	Е				2	
22-9	3	3/16	4.75	Е				3	
22-10	4	3/16	4.75	E					4
22-11	2	1/4	6.35	В					2
22-12	5	1/8	3.18	D			2		3
22.424	-	1/8	3.18	D					1
22-13†	5	1/16	1.57	Α				4	
22-14	19	1/16	1.57	Α					19
22.45	6	3/16	4.75	Е					1
22-15	0	1/16	1.57	Α				5	
22-16†	9	1/16	1.57	Α				3	6
00.40	8	1/8	3.18	D					5
22-18	٥	1/16	1.57	Α					3
22-19	14	1/16	1.57	Α					14
22-20†	9	1/16	1.57	Α					9
22-22	4	1/16	1.57	Α			4		
22-23	8	1/8	3.18	D				1	
22 - 23	O	1/16	1.57	Α				7	

Not all insert arrangements are currently available for environmental individual wire seal. Consult Amphenol, Sidney, NY for availability.

- † Inactive for new military design, but available for replacement or for non-military purposes.
- "MS" number not assigned. Use "97" prefix in place of "MS" in completing catalog number. See how to order, page 19.
- ** Hi-Voltage = 17KVAC/24KVDC
- Molded-in pin (MIP) insert requires (910) deviation. See how to order, pg. 19.

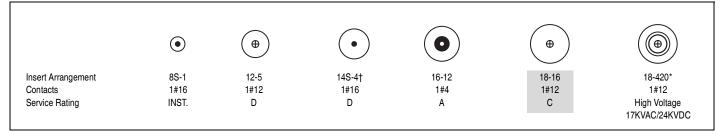
97 series solder type

insert arrangements

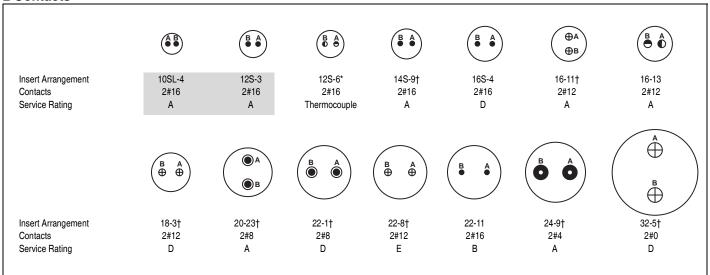
Front view of pin insert or rear of socket insert illustrated.

Items highlighted are most popular and most readily available.

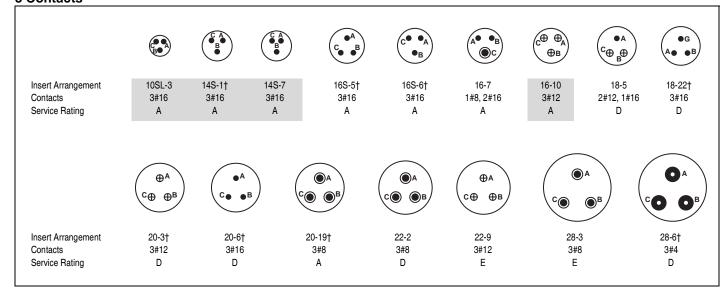
1 Contact



2 Contacts



3 Contacts



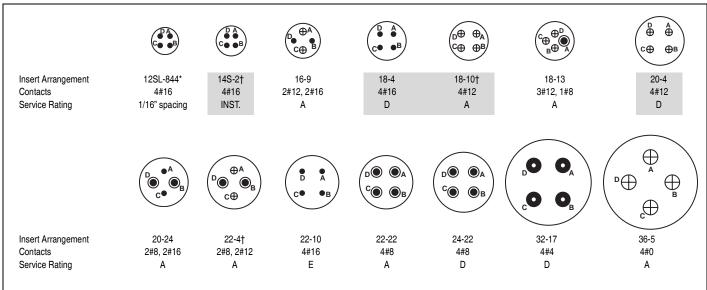
97 series solder type

insert arrangements, cont.

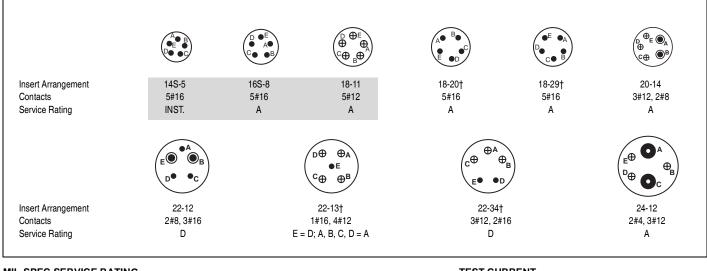
Front view of pin insert or rear of socket insert illustrated.

Items highlighted are most popular and most readily available.

4 Contacts



5 Contacts



MIL-SPEC SERVICE RATING									
			INST.	Α	D	E	В	С	
Limiting Operating	DC		250	700	1250	1750	2450	4200	
Voltages at Sea Level	AC (rr	ns)	200	500	900	1250	1750	3000	
See notes 1 and 2 under INST. service normally for									
Effective Creepage (non	ninal)	Inch	1/16	1/8	3/16	1/4	5/16	1	
		mm	1.57	3.18	4.75	6.35	7.92	25.40	
Mechanical Spacing (no	minal)	Inch		1/16	1/8	3.16	1/4	5/16	
		mm		1.57	3.18	4.75	6.35	7.92	

Inactive for new military design, but available for replacement or for non-military purposes.

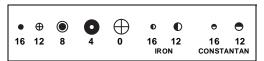
TEST CURRENT

Contact Size	16	12	8	4	0
Amperes	13	23	46	80	150

NOTE 1: Transients were not considered in calculating

NOTE 2: Limiting operating voltages at 50,000 feet altitude are approximately 25% of the sea level values.

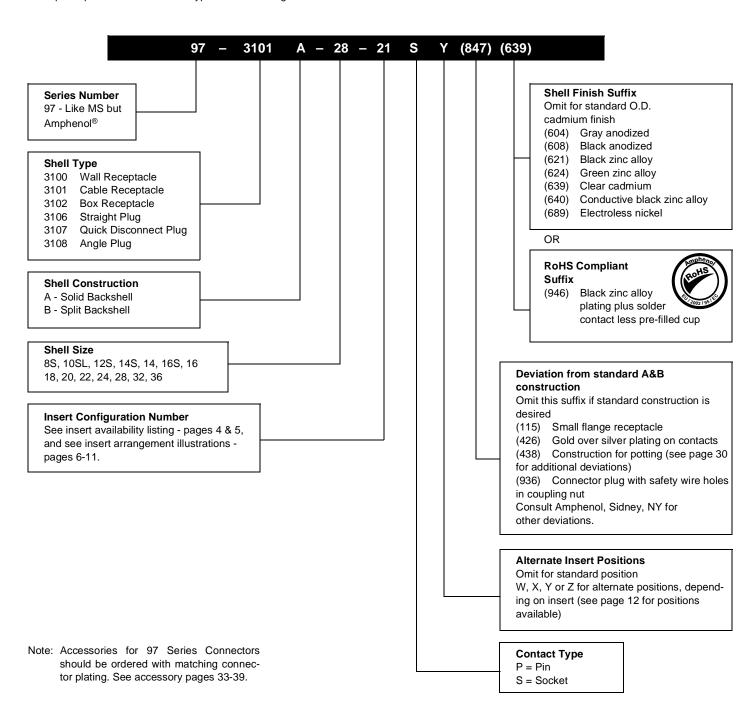
CONTACT LEGEND



[&]quot;MS" number not assigned. Use "97" prefix in place of "MS" in completing catalog number. See how to order, page 19.

97 series solder type how to order

Example of part number for solder type connectors is given below.



Amphenol Industrial 97 Series

97 Series Industrial Cylindrical Connectors

Amphenol's 97 Series is the lowest cost, cylindrical interconnect solution utilizing the proven 5015 family connector style. 97 Series offers: six shell options, solid and split, 128 different contact arrangements, 1 to 52 circuits, one of the largest selections of insert patterns on the connector market, crimp, solder, thermocouple and PCB (100 suffix) contacts, all which makes 97 Series one of the most versatile of Amphenol's connector with utilization in many markets.



Applications

- Machine Tool/Factory Automation
 - Power and Cutting Tools
 - o Instrumentation Distribution
 - Control Panels
 - CNC Milling Machines
- Welding Equipment
 - Station, Robotic and Portable
 - o Factory Construction
 - o Garage Welders
 - Auxiliary Equipment
 - Spool Guns
 - Wire Feeders
- Motors
 - Servo Motors
 - Motion Control
 - Power Motors
 - Stepper Motors
 - o Encoders
- Mining Equipment
 - o Mining Shovels
 - o Seismic Sensing Equipment
 - o Seismic Geophones
- Robotics
 - o Power and Multi Axis Control Equipment
 - Factory Automation

Semiconductor Equipment

- Automated Assembly and Test Equipment
- o Equipment Specifically for CEM Assembly
- Semiconductor Test Equipment Mfg'ers
- Off Road Vehicles
 - o Concrete Road Building
 - Precision Farm Monitoring Equipment
 - o GPS in Heavy Duty Trucks
- Test & Measurement
 - Temperature Chambers
 - Vibration Controllers and Shakers
 - RF Amplifiers
 - o Power Supplies
- Medical Equipment
 - o Medical X-Ray/Ultrasound Equipment
 - Blood Analyses
 - Medical Coaches/Vehicles
 - o ECG Monitoring Cables
- Motion Sensors
 - o Bar Code Scanners
 - o Flame Sensors
 - Temperature Controls

Key Benefits

- Keyway Polarization
 - Prevents incorrect mating
- Inserts easily removed from shell
 - o Minimizes repair time thus saving money
- Non-Rotating Contacts
 - Increases productivity by ease of soldering
- Solder, Crimp, Thermocouple and PCB contacts
 - o Provides wide range of connector solutions
- Multiple Wire Gauges: 0 to 30 AWG
 - o Flexibility in Design
- Pre-filled Solder Cup
 - Increase productivity by reducing preparation work.

Multiple finishes including RoHS compliant

- O.D. Cadmium, Black Zinc Cobalt, Clear Cadmium, Electroless Nickel and more offer large variety of environmental finishes for any application.
- Alternative Insert Rotations
 - o Increase design options within shell size.
- Hard Plastic (Diallyl-Phthalate) Inserts
 - Resists breakage and extends connector life.
- Many Connector Accessories
 - o Cable clamps
 - Gaskets and Protection Caps
 - Cap and Chain Assemblies

Electrical Features

Current Rating 13 to 150 Amperage
Operating Temperature -55°C to +125°C
Voltage Rating 200 VAC to 3000 VAC
250 DAC to 4200 VDC

Contact Size
UL and CSA Approval
Durability

30 AWG to 0 AWG E115497 & LR69183 500 mating cycles

10,000 cycles with Radsok® contacts

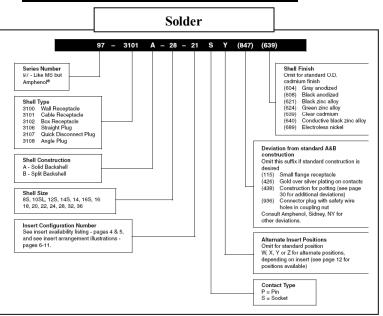
97 Series RoHS Compliant

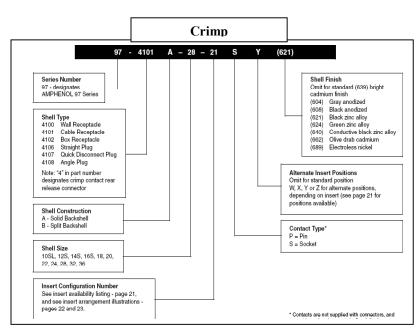
Amphenol Industrial is RoHS compliant - 1 year before the European Union directive! Existing products that do not meet these requirements can easily be changed to meet these environmental guidelines through simple modifications.

ROHS Compliant Mod Code (431) Solder Contacts less pre filled solder cup (621) Black Zinc Cobalt connector plating (689) Electroless Nickel connector plating

Part Number Identification						
Non-ROHS Solder P/N 97-3106A14S-6P						
ROHS Solder P/N	97-3106A14S-6P (431)(621)					
Non-ROHS Crimp P/N	97-4106A14S-6P					
ROHS Crimp P/N	97-4106A14S-6P (621)					

How to build a part number



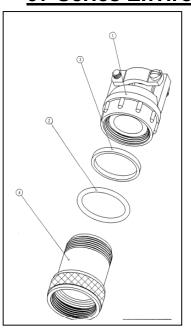


Breaking 97 Series part numbers down to component level

Example:

	Top Level Part	Shell	Insert
Solder P/N	97-3106A-18-1S becomes	97-3106A-18(850)	97-18-1S
	97-3101A-28-21SY(639)	97-3101A-28(639)	97-28-21S
Crimp Part	97-4106A-20-27P(639) 97-4101A-28-21SY(621)	97-3106A-20(639)(850) 97-3101A-28(621)(850)	97-420-27P 97-428-21S

97 Series Environmental Adapter Kit 97-283-XX



2 1	1 1	GASKET, ADAPTER, SEALING	(5)
1 1.	'	BACKSHELL	
POS QTY	PART NUMBER	DESCRIPTION	MOTE
DIAMETE DETERMII I. INDICATI AND 97- S. ADD APP DEV 16 16 16	NES THE MAXIMUM ACC	LE CLAMP OR GLAND AND PTRABLE CABLE DIAMETER. 7-3106E, 97-3107E, 97-4108E, LY. CADMIUM EE TE ALLOY ALLOY	
6 (6 (6 5. INDICAT OF 97-3 4. IDENTIF 3. PACKAGE 2. SEE WOR	76) BRIGHT NIC 891 ELECTROLES ED ITEM TO BE INSTA 10XA-XX (850).	KEL S NICKEL LLED INTO ADAPTER (10-617705-XXX) ICABLE 91- PART NUMBER, CESS SHEET.	
	RATE PARTS LIST FOR	COMPONENT PART NUMBERS AND QUANTI	TIES.

ALTERNATE STAMPING. I. SEE SEPARATE PARTS LIST FOR COMPONENT PART NUM	BERS AND QUANTITIES.
CABLE BANGE	

		A DIA		
Amphenol Part Number	Size	Free	Closed	
97-283-10SL (XXX)	10SL	.302	.094	
97-283- 12 (XXX)	12S & 12	.302	.094	
97-283- 14 (XXX)	14S & 14	.428	.230	
97-283- 16 (XXX)	16S & 16	.515	.316	
97-283- 18 (XXX)	18	.614	.378	
97-283- 28 (XXX)	20	.738	.445	
97-283- 22 (XXX)	22	.738	.445	
97-283- 28 (XXX)	24	.926	.611	
97-283- 32 (XXX)	32	1.20	.922	
97-283- 36 (XXX)	36	1.363	.922	

Assembly Instruction Sheet for Environmental 97E Connectors is L-2089