Ø22 mm panel mount LED indicators



DISTINCTIVE FEATURES

16.75 mm colored diffused epoxy lens or 16.75 mm super bright LEDs

Secret until lit polycarbonate decals or custom engraving (2.8×0.8) solder lug/faston terminals, pins or (200 mm long) wire terminations

Available in RGB



ENVIRONMENTAL SPECIFICATIONS

- IP67 sealing option (EN60529)
- Operating & Storage Temperature Range:

Rear plastic body: -30 °C to +65 °C (-22 °F to +149 °F) Rear epoxy body: -40 °C to +85 °C (-40 °F to +185 °F)



GENERAL SPECIFICATIONS

- Max Reverse Voltage: 5 V
- Viewing Angle: 30-100° (dependant on model)
- Life Expectancy: 100,000 hours
- Torque: 75 cNm (dependent on option)
- Maximum panel thickness 12 mm (Prominent), 10 mm (Flush)

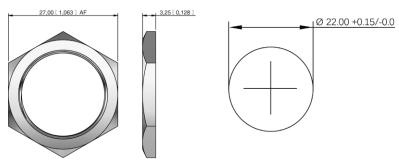


MATERIALS

 Plated brass bezel finished in bright chrome, black or satin grey and moulded polycarbonate rear body. Plastic bezel in ABS.



MOUNTING



M22 x 1,0 THREAD

The company reserves the right to change specifications without notice.

All LED characteristics are dependent upon environmental conditions. Therefore published data should be considered nominal and subject to variations.





Ø22 mm panel mount LED indicators



ELECTRICAL SPECIFICATIONS

STANDARD LED INTENSITY

| LED COMPONENT SPECIFICATIONS | | | | |
|---|---------------------------|--------------|-------------------|--|
| | Prominent and Recessed | Flush | Forward Voltage | |
| HE Red | 82 mcd | 70 mcd | 5.7 V | |
| Green | 95 mcd | 66 mcd | 6.0 V | |
| Yellow | 60 mcd | 59 mcd | 5.9 V | |
| Blue | 120 mcd | 101 mcd | 9.9 V | |
| White | 1,000 mcd | 150 mcd | 3.3 V | |
| Bi-color (Typical) (Red/Green) | 80/50 mcd | 80/50 mcd | 2.0 V/2.2 V | |
| Tri-color (Typical) (Red/Green/Yellow) | 80/50/50 mcd | 80/50/50 mcd | 2.0 V/2.2 V/2.1 V | |

Bi-color - The color is changed by reversing the polarity of the supply voltage.

Tri-color - The indicator has red and green LEDs, when both connected yellow is produced.

SUPER BRIGHT LED INTENSITY

| LED COMPONENT SPECIFICATIONS | | | | |
|------------------------------|---------------------------|-----------|-----------------|--|
| | Prominent and Recessed | Flush | Forward Voltage | |
| HE Red | 465 mcd | 800 mcd | 5.7 V | |
| Green | 245 mcd | 980 mcd | 9.0 V | |
| Yellow | 365 mcd | 1,250 mcd | 6.0 V | |

RGB LED INTENSITY

| ITEM | SYMBOL | CONDITION | TYP. |
|--------------------|----------------------|-----------|---------|
| DC Forward Voltage | V _F (R) | IF=20 mA | 2.1 |
| | V _F (B/G) | IF=20 mA | 2.1 |
| Luminous Intensity | Iv (Red) | | 220 mdc |
| | Iv (Green) | | 500 mdc |
| | Iv (Blue) | | 100 mdc |

| Voltage | Operating Voltage | Operating Current |
|------------------|-------------------|---------------------|
| | (Min to Max) | (Typical All Types) |
| 05 (No Resistor) | 3.3 to 9.9 VDC | 40 mA max* |
| 12 VDC | 10.8 to 13.2 VDC | 40 mA |
| 24 VDC | 21.6 to 26.4 VDC | 40 mA |
| 28 VDC | 25.2 to 30.8 VDC | 40 mA |
| 110 VAC | 99 to 121 VAC | 5 mA |
| 220 VAC | 207 to 235 VAC | 3 mA |

* Customer to supply resistor for desired operating current.

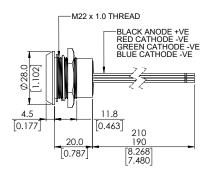
ADDITIONNAL INFORMATION ON LED COMPONENTS

- Bi-color leds, by connecting the gold faston (+) one color is produced, by reversing the supply voltage another color is produced bi-colors are available up to 28 VDC
- The tri-color led has red and green leds when both are connected yellow is produced
- The operating voltage must not be exceeded by more that 10% as this will result in reduced life expectancy
- Luminous intensity is measured at 20 mA on a discrete led unless otherwise stated.
- Luminous intensities and color shades of white LEDs may vary within a batch.
- Luminous intensity will be reduced with lower operating current.

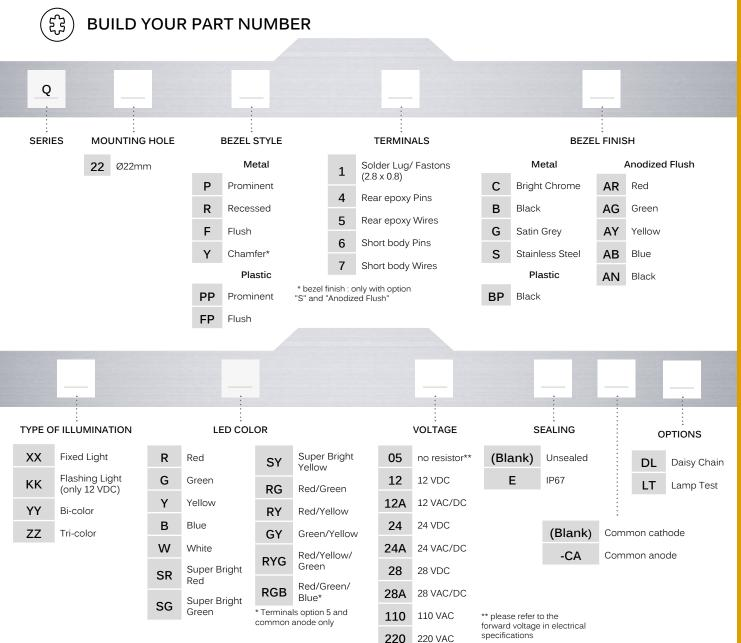


CONNECTIONS

REAR EPOXY WIRES FOR RGB OPTION



Ø22 mm panel mount LED indicators





ABOUT THIS SERIES

- Notice: please note that not all combinations of above numbers are available.
 - Gold faston terminal denotes anode (+), silver terminal denotes cathode (-)
 - Standard wire length is 200 mm, 22 AWG UL1007, red wire denotes anode (+), black wire denotes cathode (-) for other wire lengths consult APEM
 - For leds with alternative voltages please consult Apem
 - 110 VAC and 220 VAC, short body terminal options, 5, 6 and 7 please consult the factory
 - \bullet Take care when soldering to the faston terminals (recommended solder temperature 300 °C 3 sec)
 - Pin and Wire options are epoxy sealed at the rear of the bezels, termination options 4 and 5

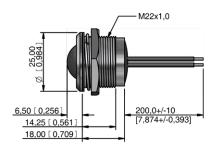
- Standard tri-color faston terminals are two anodes (+) and one cathode (-)
- Tri-color wires are one red (+) and one green (+) anode and one black (-) cathode
- Tri-color pins are center (-) cathode, shortest (+) anode pin green, longest (+) anode pin red
- Daisy chaining option has negative (Cathode) terminals linked (3 x Fastons), solder lugs only
- Lamp test facility option 4 x solder lug/Faston only
- \bullet We recommend using superbright leds for use at 110 VAC and 220 VAC

Ø22 mm panel mount LED indicators

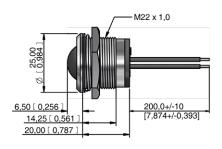
PROMINENT BEZEL



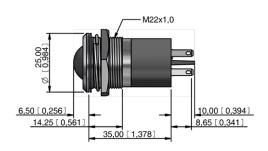
REAR EPOXY WIRES



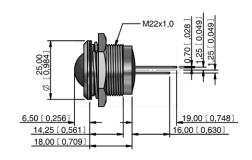
SHORT BODY WIRES



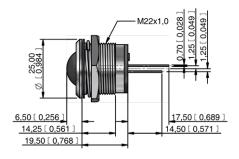
SOLDER LUG/FASTON



REAR EPOXY PINS



SHORT BODY PINS



APEM

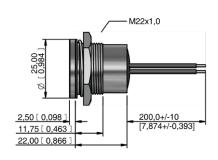
Q22 series

Ø22 mm panel mount LED indicators

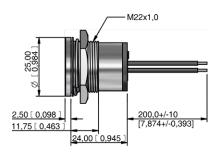
FLUSH BEZEL



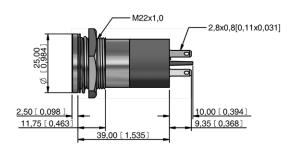
REAR EPOXY WIRES



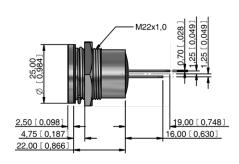
SHORT BODY WIRES



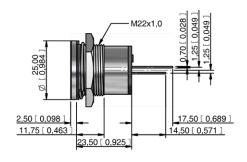
SOLDER LUG/FASTON



REAR EPOXY PINS



SHORT BODY PINS

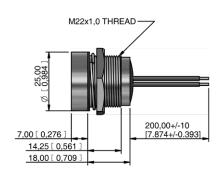


Ø22 mm panel mount LED indicators

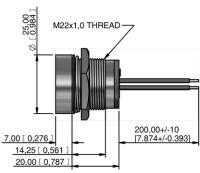
RECESSED BEZEL



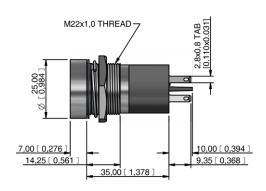
REAR EPOXY WIRES



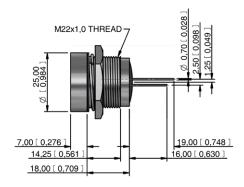
SHORT BODY WIRES



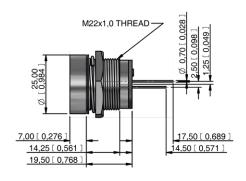
SOLDER LUG/FASTON



PINS



REAR EPOXY PINS



DEM

Q22 series

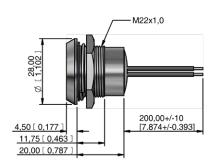
Ø22 mm panel mount LED indicators

CHAMFER BEZEL

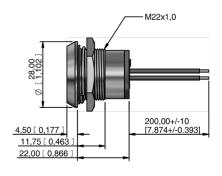
(316L STAINLESS STEEL AND ANODIZED ALUMINIUM ONLY)



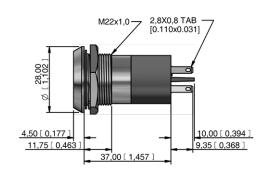
REAR EPOXY WIRES

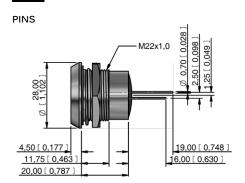


SHORT BODY WIRES

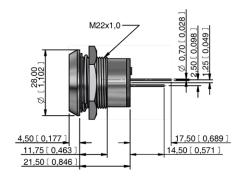


SOLDER LUG/FASTON





REAR EPOXY PINS



Ø22 mm panel mount LED indicators



CUSTOM ENGRAVING

Some common codes are listed above, for your custom requirements please contact APEM. Unless specified standard engraving with white infill will be supplied. Suffix the part number with legend code:



High beam

-0AJ





-097





Front fog -026



Windscreen wiper



Windscreen washer



Ventilator fan







Side lights -098



-041



Hazard warning



Heating -018



Brake test -0BU



Arrow -0K6



Battery -0AG



Oil can -0GP



Windscreen heating



ABS -086



Engine coil -0EL



Seat belt -0SB



USB connection -0BU



Steam -0ST



ECU -0EU



Side step



-012



Engine -040



Boot/Trunk Release -0BR










Ø22 mm panel mount LED indicators



SECRET UNTIL LIT POLYCARBONATE INSERTS

Some common codes are listed above, for your custom requirements please contact APEM. Please note Secret until lit inserts only available with flush metal bezel (Option F) Suffix the part number with legend code:



CABLE LENGTH AND CONNECTOR



For custom cable length and connectors contact APEM.