ker

CA Series Power Rocker Switches

Features/Benefits

- 15 AMPS @ 125 V AC
- Cosmetic slimline detail
- Positive detent

Typical Applications

- Hair dryers and other small appliances
- HVAC and other large appliances
- RoHS compliant





Specifications

CONTACT RATING: 15 AMPS @ 125 V AC;

10 AMPS @ 250 V AC;

1/4 HP @ 125 V AC or 250 V AC

ELECTRICAL LIFE: 10,000 make-and-break cycles at full load.

INSULATION RESISTANCE: $10^9 \Omega$ min.

DIELECTRIC STRENGTH: 1,000 Vrms min. @ sea level.

OPERATING TEMPERATURE: -30°C to +65°C

Materials

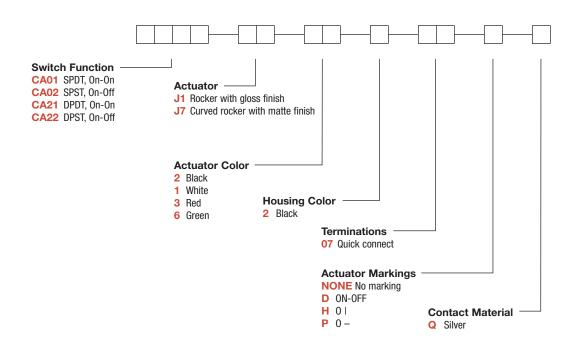
HOUSING: 6/6 nylon (UL 94V-2), black. ACTUATOR: Polycarbonate (UL 94V-2), black.

CONTACTS: Coin silver, silver plated. TERMINALS: Copper, silver plated. CONTACT SPRING: Music wire.

NOTE: Specifications and material listed above are for switches with standard options. For information on specific and custom switches, consult Customer Service Center.

Build-A-Switch

To order, simply select desired option from each category and place in the appropriate box. Available options are shown and described on pages G-106 through G-108. For additional options not shown in catalog, consult Customer Service Center.



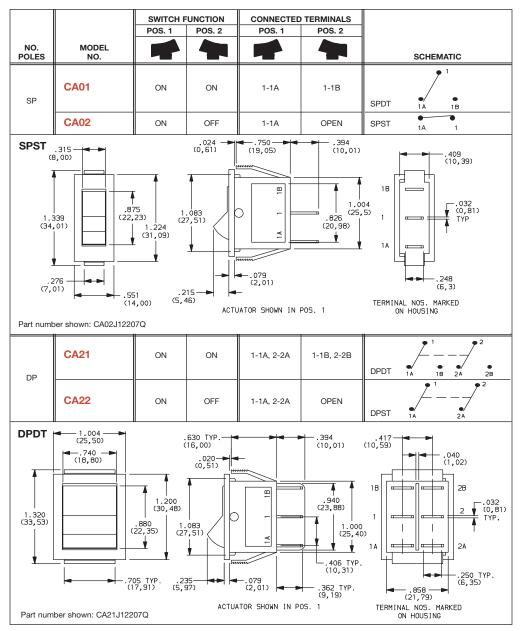






CA Series Power Rocker Switches

SWITCH FUNCTION



For complete contact ratings and agency approvals, see CONTACT MATERIAL section, page G-108. Contacts make on side opposite actuator thrown.

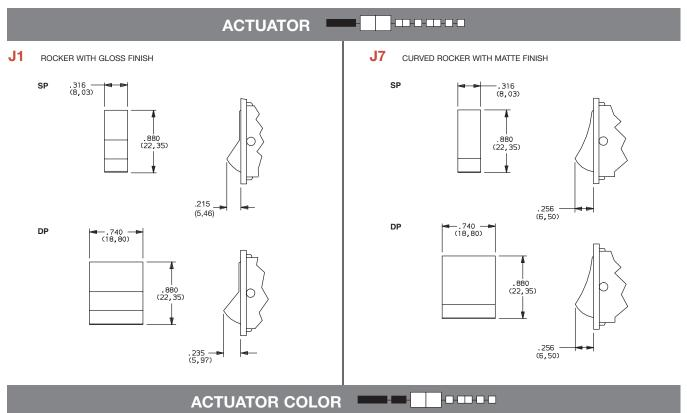
All models call with all options.



Dimensions are shown: Inches (mm) Specifications and dimensions subject to change



G



OPTION CODE	OPAQUE ACTUATOR COLOR
1	WHITE
2	BLACK
3	RED
6	GREEN

NOTE: Actuator finish: matte. Special colors available, consult Customer Service Center.

HOUSING COLOR

OPTION	HOUSING
CODE	COLOR
2	BLACK

NOTE: Housing frame finish: matte.

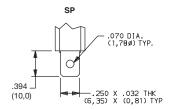




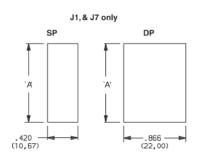
CA Series Power Rocker Switches

TERMINATIONS ----

07 QUICK CONNECT



PANEL MOUNTING



PANEL THICKNESS	DIM 'A'
.059078	1.102
(1,50) (2,00)	(28,00)
.078118	1.110
(2,00) (3,00)	(28,20)
.118177	1.126
(3,00) (4,50)	(28,60)

ACTUATOR MARKINGS

NONE NO MARKING



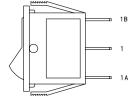
ON

OFF



P 0-





Marking color white, standard for all actuator colors except white and yellow. Marking color black, standard for white and yellow actuators. Consult Customer Service Center for other available markings and colors.

NOTE: Orientation of actuator markings and terminals

CONTACT MATERIAL

OPTION CODE	CONTACT AND TERMINAL MATERIAL	RATINGS		
QA	SILVER	POWER	16 AMPS @ 125 VAC; 1/3 HP; 10 AMPS @ 250 VAC, 1/2 HP	c 'AL 'us

^{*} Note: See Technical Data section of this catalog for RoHS compliant and compatible definitions and specifications.

All models c Wus with all options.

Dimensions are shown: Inches (mm) Specifications and dimensions subject to change

¹ CONTACTS: Coin silver, silver plated. TERMINALS: Copper, silver plated.

CA Series

Illuminated Power Rocker Switches

Features/Benefits

- 15 AMPS @ 125 V AC
- Illuminated actuator
- Various actuator styles

Typical Applications

- Power outlet strips
- Appliances
- Handling and packaging machines
- RoHS compliant





Specifications

CONTACT RATING: 15 AMPS @ 125 V AC; 10 AMPS @ 250 V AC; 1/4 HP @ 125 V AC or 250 V AC.

ELECTRICAL LIFE: 10,000 make-and-break cycles at full load.

LAMP LIFE: 20,000 hours typ.

INSULATION RESISTANCE: $10^9 \Omega$ min.

DIELECTRIC STRENGTH: 1,000 Vrms min. @ sea level.

Materials

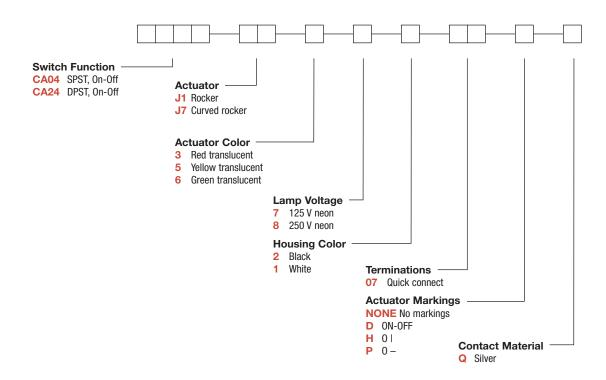
HOUSING: 6/6 nylon (UL 94V-2), black. ACTUATOR: Polycarbonate (UL 94V-2), red. CONTACTS: Coin silver, silver plated.

OPERATING TEMPERATURE: -30°C to +65°C

NOTE: Specifications and materials listed above are for switches with standard options. For information on specific and custom switches, consult Customer Service Center.

Build-A-Switch

To order, simply select desired option from each category and place in the appropriate box. Available options are shown and described on pages G-103 through G-105. For additional options not shown in catalog, consult Customer Service Center.





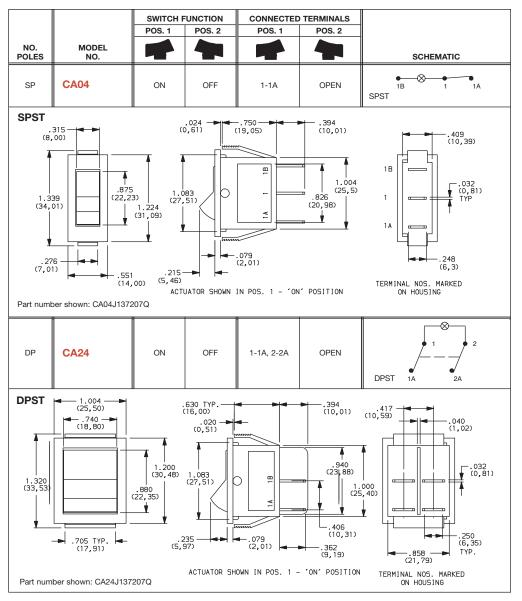




Rocker

CA Series Illuminated Power Rocker Switches


SWITCH FUNCTION



See CONTACT MATERIAL section, page G–105, for complete contact ratings and agency approvals. Contacts make on side opposite actuator thrown.

All models call with all options.



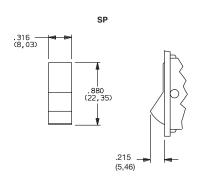


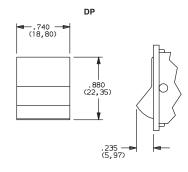


Illuminated Power Rocker Switches

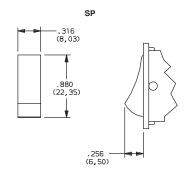


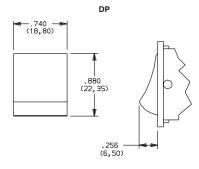
J1 ROCKER





J7 CURVED ROCKER





ACTUATOR COLOR

YELLOW

GREEN

NOTE: Special colors available, consult Customer Service Center.

5

6

NEON LAMP VOLTAGE

125 V NEON

250 V NEON

HOUSING COLOR

OPTION CODE	HOUSING COLOR	
2	BLACK	
1	WHITE	

OPTION CODE	HOUSING COLOR	
2	BLACK	
1	WHITE	

NOTE: Housing frame finish: matte. Special colors available, consult Customer Service Center.

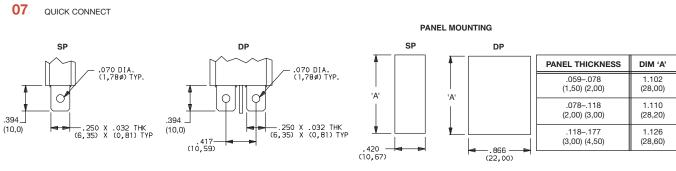


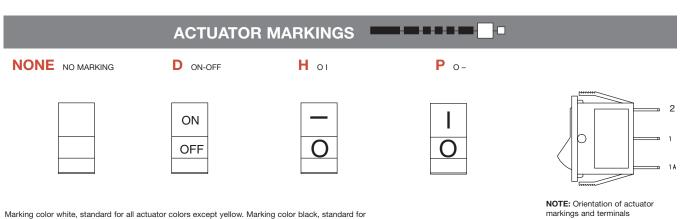
Third Angle Projection

Dimensions are shown: Inches (mm) Specifications and dimensions subject to change

CA Series Illuminated Power Rocker Switches

TERMINATIONS PANEL MOUNTING DP DP





Marking color white, standard for all actuator colors except yellow. Marking color black, standard for yellow actuators. Consult Customer Service Center for other available markings and colors.

CONTACT MATERIAL

OPTION CODE	CONTACT AND TERMINAL MATERIAL	RATINGS	
Q	SILVER ¹	POWER	15 AMPS @ 125 V AC; 10 AMPS @ 250 V AC; 1/4 HP @ 125 V AC or 250 V AC (UL/CSA).

^{*} Note: See Technical Data section of this catalog for RoHS compliant and compatible definitions and specifications.

All models call with all options.



G

¹ CONTACTS: Coin silver, silver plated. TERMINALS: Copper, silver plated.